# Market Data Summary
## Great Britain, May 2008

IPA Energy + Water Economics
41 Manor Place
Edinburgh
Tel: +44 131 240 0840
Fax:+44 131 220 6440
www.ipaeconomics.com

| **Market Data, £/MWh** | Minimum | Average | Maximum |
|---|---|---|---|
| Market Index Data | 38.68 | 69.91 | 274.89 |
| SSP | 18.80 | 53.95 | 274.89 |
| SBP | 38.68 | 82.62 | 560.08 |
| BSUoS | -0.70 | 1.27 | 9.96 |
| RCRC | -1.78 | 0.12 | 12.75 |

| **System Margin, MW** | Minimum | Average | Maximum |
|---|---|---|---|
| Generation | 42,129 | 48,267 | 51,783 |
| Demand | 22,168 | 34,429 | 44,042 |

### BM Units With Availability < 10%

| | | | |
|---|---|---|---|
| E_FDUN-1 | T_DNGB21 | T_HRTL-1 | T_SEAB-1 |
| E_HYTHE | T_DRAXX-5 | T_HRTL-2 | T_SIZEA1 |
| E_MAEN-1 | T_FERR-5G | T_LBAR-1G | T_SIZEA2 |
| E_RHEI-1 | T_FIFE-1 | T_LITTD1 | T_TILB-8 |
| T__DICI001 | T_FOYE-1 | T_LOAN-2 | T_WBUPS-3 |
| T__DICI002 | T_FOYE-2 | T_LOAN-3 | T_WYLF-3 |
| T_ABTH8 | T_GRAI-2 | T_OLDS2 | T_WYLF-4 |
| T_CNQPS-3 | T_GRAI-3 | T_RATS-1 | |
| T_COCK-2 | T_HEYM11 | T_RUGPS-6 | |
| T_DIDC4 | T_HEYM12 | T_RUGPS-7 | |

### Market Share of the Major Generators

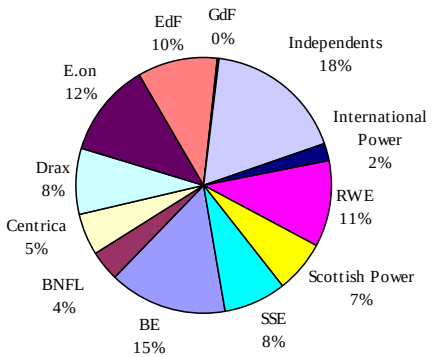


### Fuel Mix of the Major Generators

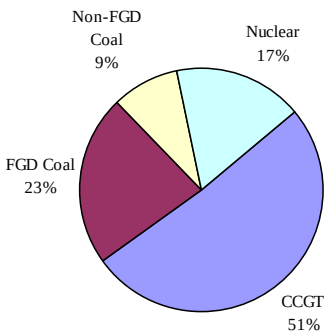


### Company Balancing Mechanism Bid/Offer Revenues

### Generators Market Share of Balancing Mechanism Volumes

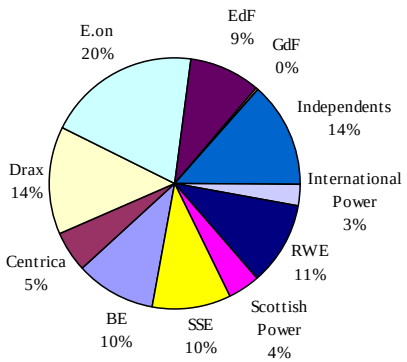


**Note: Data covers large plant excluding Interconnectors**

IPA Disclaimer: This information is intended for IPA customers only. Whilst every effort has been made to ensure that the information contained herein is accurate and correct, IPA does not represent or endorse the accuracy or reliability of any of the information or content contained in this Market Summary. Under no circumstances will IPA have any liability for any loss or damage caused by your reliance on information obtained through this Market Data Summary. Unauthorised onward transmission or copying is strictly forbidden.

This datasheet provides a summary of data which is copyright of Elexon and NGC and is used with their kind permission.